# V107C021A-940

### BIDOS® P2835 C


VCSEL pulsed laser in small footprint ceramic











# **Applications**

- Virtual Reality
- 3D Sensing
- Industrial Automation
- Access Control (IRIS/Vein Scan, Face Recognition)
- Augmented Reality, Mixed Reality
- Flash & Autofocus
- Gesture Recognition

#### Features:

Package: SMD ceramic package with glass diffuser window

Chip Technology: GaAs VCSEL power array

— IR Laser Wavelength: 940 nm

Optical Power Class: 4 W pulsed

Radiation Profile: 60°x45° (Rectangular emission profile)

ESD: 8 kV acc. to ANSI/ESDA/JEDEC JS-001 (HBM, Class 3B)

## **Ordering Information**

Type	Operational Mode:	Ordering Code	
	$I_F = 5A$ , $T_S = 25$ °C		
	$t_p = 100 \mu S, DC = 1\%$		
V107C021A-940	4W	Q65113A0123	

Depending on the mode of operation, these devices emit highly concentrated visible and non-visible light which can be hazardous to the human eye. Products which incorporate these devices must follow the safety precautions given in the "Notes" section.



# **Maximum Ratings**

 $T_a = 25$ °C

Parameter	Symbol		Values
Operation/Solder temperature	Ts	min.	-40 °C
$t_p = 100 \ \mu s; \ DC = 1 \ \%$		max.	110 °C
Storage temperature	T <sub>stg</sub>	min.	-40 °C
		max.	110 °C
Forward current	lf	max.	16 A
Pulsed operation; $T_p$ = 100 $\mu$ s; DC = 1 %; $T_S$ = 25°C			
Forward current	I <sub>f</sub>	max.	6 A
Direct current operation; DC = 100%; Ts = 25°C			
Reverse Voltage	Not designed for reverse operation		se operation
Reflow soldering temperature	T <sub>Ref</sub>	max.	260 °C
ESD withstand voltage	V <sub>ESD</sub>	max.	8 kV
acc. to ANSI/ESDA/JEDEC JS-001 (HBM, Class 3B)			

Note: Stresses beyond those listed under Absolute Maximum Ratings may cause permanent damage to the device.



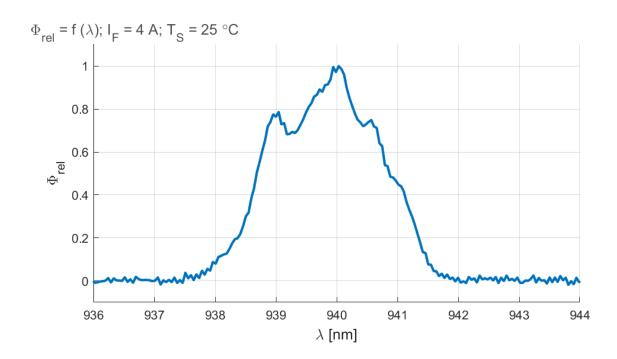
### **Characteristics**

 $T_a = 25$ °C,  $I_F = 5$  A;  $t_p = 100 \mu s$ ; DC = 1%

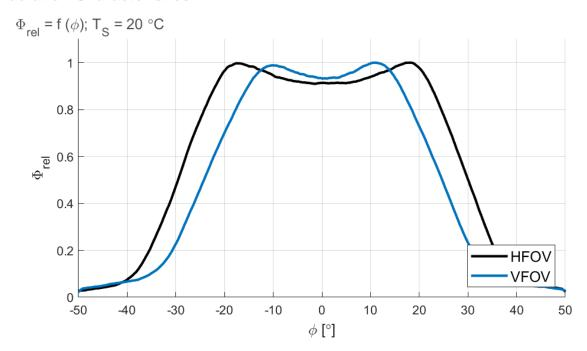
Parameter	Symbol		Values
Forward voltage	VF	typ.	2.15 V
Output power	Φ	typ.	4.0 W
Threshold current	I <sub>th</sub>	typ.	0.82 A
Slope efficiency	SE	typ.	1.0 W / A
Power conversion efficiency	η	typ.	37 %
Peak wavelength	$\lambda_{peak}$	min.	930 nm
		typ.	940 nm
		max.	950 nm
Spectral bandwidth at FWHM (50% of $\Phi_{max}$ )	λгwнм	typ.	2 nm
Temperature coefficient of wavelength	$TC_\lambda$	typ.	0.06 nm /K
Field of view at FWHM (HFOV)	Θ∥	typ.	60 °
Field of view at FWHM (VFOV)	Θ⊥	typ.	45 °
Thermal resistance junction/solder point	R <sub>th</sub> , JS	typ.	15.9 K / W



## Relative Spectral Emission 1)

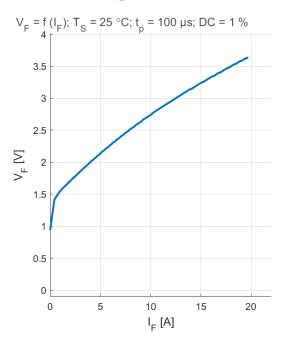


### Radiation Characteristics 1)

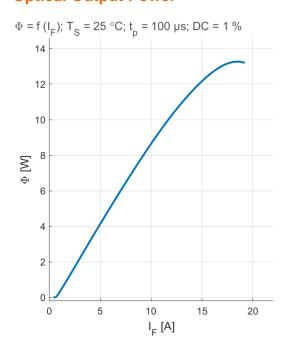




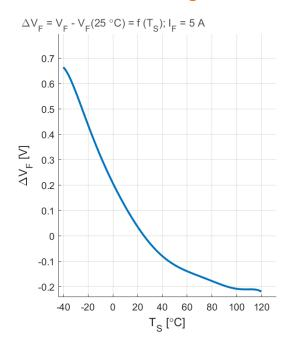
## Forward Voltage 1) 2)



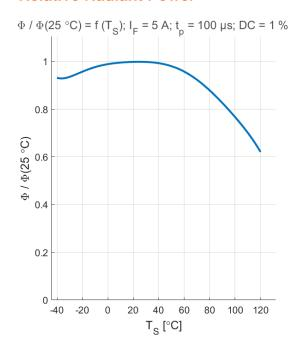
## Optical Output Power 1) 2)



## Relative Forward Voltage 1)

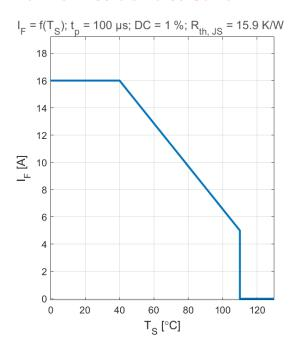


### **Relative Radiant Power 1)**

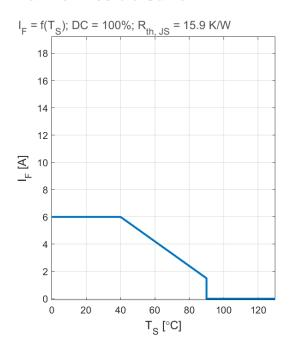




### **Max Permissible Pulse Current**

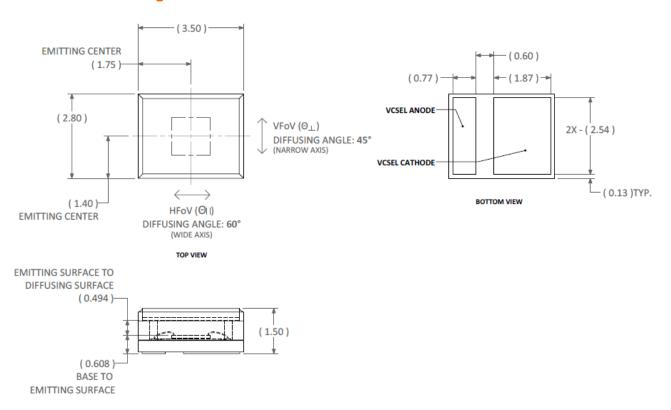


### **Max Permissible Current**





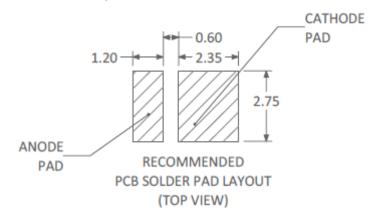
## **Dimension Drawings 3)**



#### **Further Information**

Approximate Weight: 38 mg

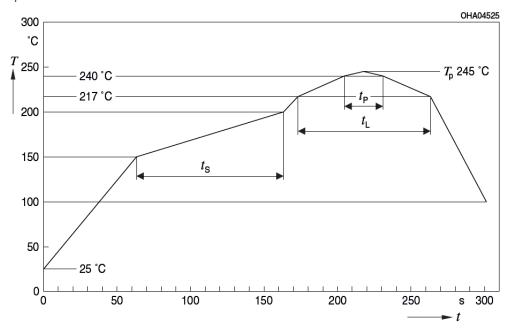
### Recommended Solder Pad Layout 3)





## **Reflow Soldering Profile**

Product complies to MSL Level 2 acc. to JEDEC J-STD-020E

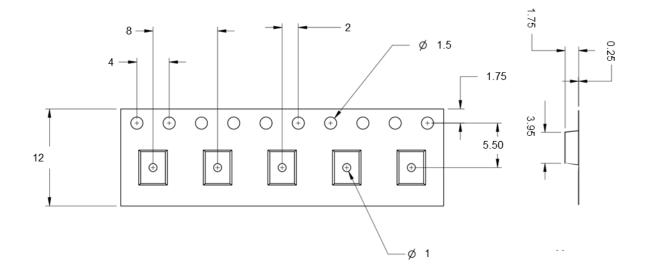


Profile Feature	Symbol	Pb-Free (SnAgCu) Assembly L			Unit
		Minimum	Recommendation	Maximum	
Ramp-up rate to preheat*)			2	3	K/s
25°C to 150°C					
Time t <sub>s</sub>	ts	60	100	120	S
T <sub>smin</sub> to T <sub>Smax</sub>					
Ramp-up rate to peak*)			2	3	K/s
$T_{Smax}$ to $T_{P}$					
Liquidus temperature	$T_L$		217		°C
Time above liquidus	t∟		45	60	S
temperature					
Peak temperature	$T_P$		245	260	°C
Time within 5 °C of the	$t_P$	10	20	30	S
specified peak temperature					
T <sub>P</sub> - 5 K					
Ramp-down rate*			3	6	K/s
T <sub>P</sub> to 100°C					
Time				480	S
25°C to T <sub>P</sub>					

All temperatures refer to the center of the package, measured on the top of the component \*slope calculation DT/Dt: Dt max. 5s; fulfillment for the whole T-range

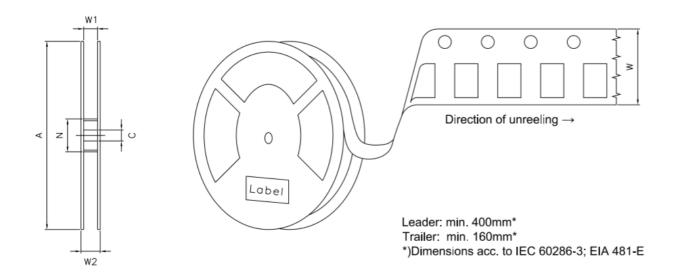


# Taping 3) 4)





# Tape and Reel 4)




# Reel dimensions [mm]

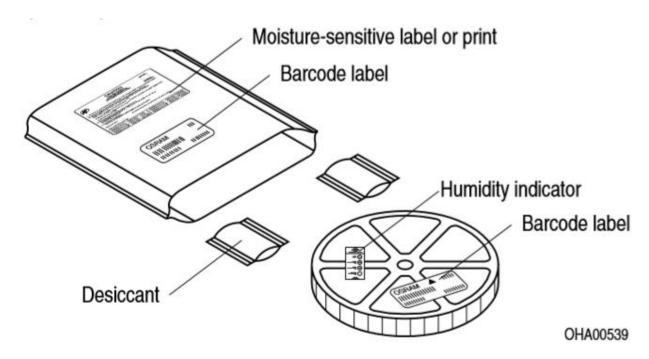
Α	W	$N_{\text{min}}$	$W_1$	W <sub>2 max</sub>	Pieces per PU
330 mm	12 + 0.3 / - 0.1	60	12.4 + 2	18.4	2500



## **Barcode-Product-Label (BPL)**



## **Dry Packing Process and Materials**



Moisture-sensitive product is packed in a dry bag containing desiccant and a humidity card according JEDEC-STD-033.



#### **Notes**

Depending on the mode of operation, these devices emit highly concentrated visible and non-visible light which can be hazardous to the human eye. Products which incorporate these devices must follow the safety precautions given in IEC 60825-1.

Subcomponents of this device contain, in addition to other substances, metal filled materials including silver. Metal filled materials can be affected by environments that contain traces of aggressive substances. Therefore, we recommend that customers minimize device exposure to aggressive substances during storage, production, and use. Devices that showed visible discoloration when tested using the described tests above did show no performance deviations within failure limits during the stated test duration. Respective failure limits are described in the IEC60810.

For further application related information please visit <a href="www.osram-os.com/appnotes">www.osram-os.com/appnotes</a>



#### **Disclaimer**

OSRAM OS assumes no liability whatsoever for any use of this document or its content by recipient including, but not limited to, for any design in activities based on this preliminary draft version. OSRAM OS may e.g. decide at its sole discretion to stop developing and/or finalizing the underlying design at any time.

#### Attention please!

The information describes the type of component and shall not be considered as assured characteristics. Terms of delivery and rights to change design reserved. Due to technical requirements components may contain dangerous substances.

For information on the types in question please contact our Sales Organization.

If printed or downloaded, please find the latest version on the OSRAM OS website.

#### **Packing**

Please use the recycling operators known to you. We can also help you – get in touch with your nearest sales office.

By agreement we will take packing material back, if it is sorted. You must bear the costs of transport. For packing material that is returned to us unsorted or which we are not obliged to accept, we shall have to invoice you for any costs incurred.

#### Product safety devices/applications or medical devices/applications

OSRAM OS components are not developed, constructed or tested for the application as safety relevant component or for the application in medical devices.

In case Buyer – or Customer supplied by Buyer – considers using OSRAM OS components in product safety devices/applications or medical devices/applications, Buyer and/or Customer has to inform the local sales partner of OSRAM OS immediately and OSRAM OS and Buyer and /or Customer will analyze and coordinate the customer-specific request between OSRAM OS and Buyer and/or Customer.



### **Glossary**

- Typical Values: Due to the special conditions of the manufacturing processes of semiconductor devices, the typical data or calculated correlations of technical parameters can only reflect statistical figures. These do not necessarily correspond to the actual parameters of each single product, which could differ from the typical data and calculated correlations or the typical characteristic line. If requested, e.g. because of technical improvements, these typ. data will be changed without any further notice.
- Testing temperature:  $Ta = 25^{\circ}C$
- Tolerance of Measure: Unless otherwise noted in drawing, tolerances are specified with ±0.1 and dimensions are specified in mm.
- <sup>4)</sup> **Tape and Reel:** All dimensions and tolerances are specified acc. IEC 60286-3 and specified in mm.



# **Revision History**

Version	Date	Change
0.0	Aug 2 <sup>nd</sup> , 2019	Initiation of preliminary datasheet
1.0	Feb 26 <sup>th</sup> , 2020	Application and Ordering information table
		update



Published by OSRAM Opto Semiconductors GmbHEU RoHS and China RoHS compliant productLeibnizstraße 4, D-93055 RegensburgWWW.osram-os.com © All Rights Reserved.此产品符合欧盟 RoHS 指令的要求;

此产品符合欧盟 ROHS 指令的要求; 按照中国的相关法规和标准,不含有毒有害物质或元素。

